Quality Improvement Methods and Empirical Research in SE

Michel Chaudron

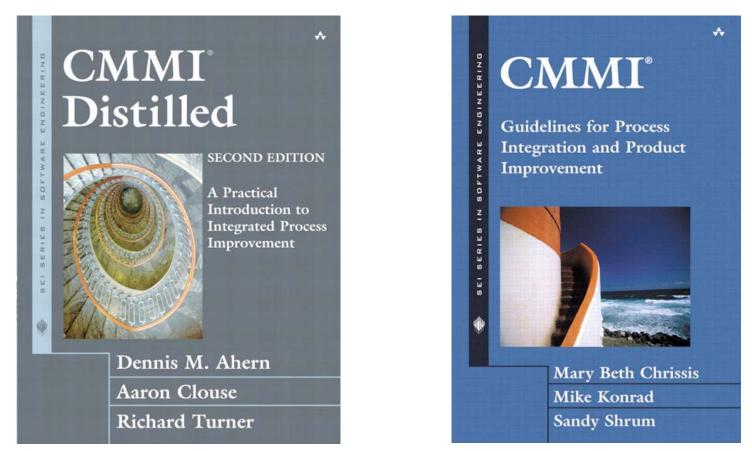


Agenda

- Quality Improvement
 - Software Process Improvement (CMMI)
 - Review and Inspection
 - Formal Methods
- Risk Management
- Empirical Research in Software Engineering
- Summary



CMM - Capability Maturity Model*

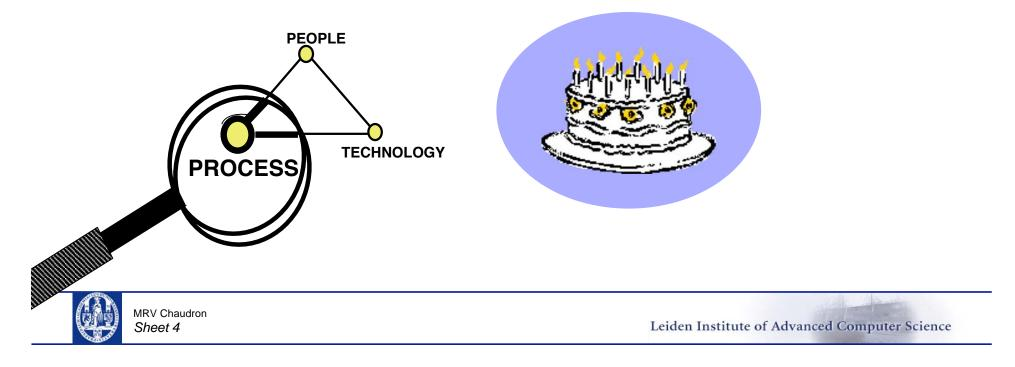


* a.k.a. Consultant Money Making Initiative



Premise of Software Process Improvement (SPI)

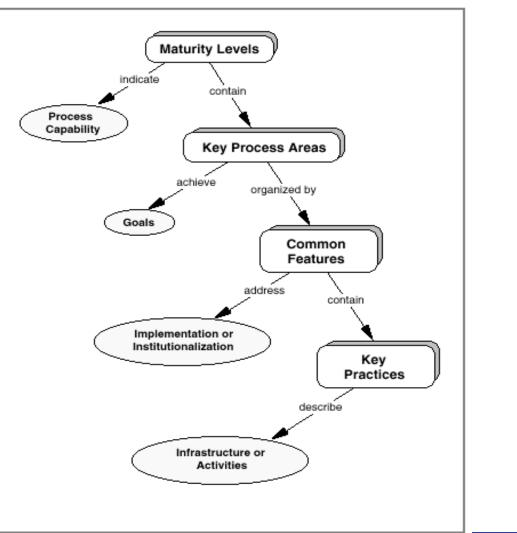
"The quality of a product is largely determined by the quality of the process that is used to develop and maintain it."



Software Engineering 2008 Identify opportunities for **CMMI** Maturity Levels improvement Optimizing Focus on process improvement Quantitatively "measured" Managed Process measured and controlled Targets in Defined terms of Process characterized for the organization quality and and is proactive productivity Managed Process characterized for projects and is often reactive Initial Process unpredictable, poorly controlled and reactive



The CMM Structure





Process Areas by Maturity Level

Level	Focus	Process Areas
5 Optimizing	Continuous process improvement	Organizational Innovation and Deployment Causal Analysis and Resolution
4 Quantitatively Managed	Quantitative management	Organizational Process Performance Quantitative Project Management
3 Defined	Process standardization (SS) (IPPD) (IPPD)	Requirements Development Technical Solution Product Integration Verification Validation Organizational Process Focus Organizational Process Definition Organizational Training Integrated Project Management Integrated Supplier Management Risk Management Decision Analysis and Resolution Organizational Environment for Integration Integrated Teaming
2 Managed	Basic project management	Requirements Management Project Planning Project Monitoring and Control Supplier Agreement Management Measurement and Analysis Process and Product Quality Assurance Configuration Management
1 Initial		

Is the premise true?



© Scott Adams, Inc./Dist. by UFS, Inc.

Process improvement should be done to help the business— not for its own sake.



Software Review and Inspection



Review

A <u>Review</u> is a reading technique in which a software artifact is checked for defects by one or more persons other than the creator(s) of the document.



- Review can be applied to any type of document: code, design documents, test plans and requirements
- There are a number of types of review ranging in formality and effect.



- Buddy Checking
 - having a person other than the author informally review a piece of work.



- generally does not involve the use of checklists to guide inspection and is therefore <u>not repeatable</u>.
- generally does not require collection of data
- difficult to put under managerial control



Walkthrough

- the author of an artifact presents his document or program to an audience of peers
- The audience asks <u>questions</u> and makes comments on the artifact being presented in an attempt to identify defects
- □ often break down into arguments about an issue
- usually involve <u>no prior preparation</u> on behalf of the audience
- usually involve minimal documentation of the process and of the issues found
- process improvement and defect tracking are therefore



Review by Circulation

- □ similar in concept to a walkthrough
- artifact to be reviewed is <u>circulated</u> to a group of the author(s) peers for comment
- avoids potential arguments over issues, however it also avoids the benefits of discussion
- reviewer may be able to spend <u>longer reviewing</u> the artifact
- there is documentation of the issues found, enabling defect tracking
- usually minimal data collection



Inspection (Fagan 76)



- □ formally structured and managed peer review processes
- □ involve a review team with clearly defined roles
- specific data is collected during inspections
- inspections have quantitative goals set
- reviewers check an artifact against an unambiguous set of <u>inspection criteria</u> for that type of artifact
- The required data collection promotes process improvement, and subsequent improvements in quality.



Software Inspection

- The inspection process comprises three broad stages:
 - □ preparation

 - □ repair
- Gilb and Graham [GilbGraham93] expand this three stage process into the inspection steps; Entry, Planning, Kickoff Meeting, Individual Checking, Logging Meeting, Root Cause Analysis Edit, Follow Up, Exit.



Principles of inspecting

- Choose an effective and efficient inspection team
 - □ between two and five people
 - □ Including **experienced** software engineers
- Require that participants prepare for inspections
 - They should study the documents prior to the meeting and come prepared with a list of defects
- Only inspect documents that are ready
 - Attempting to inspect a very poor document will result in defects being missed




Benefits of Inspection

- 30% to 100% net productivity increases;
- Overall project time saving of 10% to 30%;



- 5 to 10 times reduction in test execution costs and time;
- Reduction in maintenance costs of up to one order of magnitude;
- Improvement in consequent product quality;
- Minimal defect correction backlash at systems integration time.
- In addition to these tangible benefits, less tangible benefits such as a training effect for inspectors are also evident.





Benefits of Inspection Chaudron edition

 Helps creating common understanding and shared vision of the system



- Small investment in effort can have large benefits
 Becomes better when staff is trained and checklists and reading
 - guidelines are available
- Subjective
- Does not solve all problems
 - should be used in combination with other QA techniques





A peer-review

Managers are normally not involved

- This allows the participants to express their criticisms more openly, not fearing repercussions
- The members of an inspection team should feel they are all working together to create a better document
- □ Nobody should be blamed



Egoless-ness

- You are not your document/code
- Being open to improvement
- Seeing feedback as a learning opportunity
- Nobody is perfect



Quality Improvement Methods

- Structured processes
- Reviews and Inspections
- Metrics
- Testing
- Prototyping
- Mathematical proof of correctness / formal specification

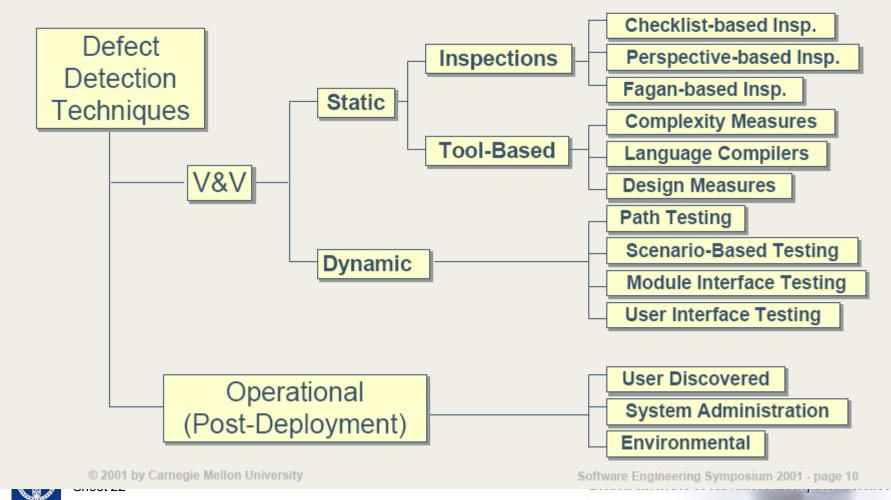




Carnegie Mellon Software Engineering Institute

Defect Discovery Sources

(how are the data generated)



Risk Management



Risk Management

Risk


Risk refers to uncertainty about the structure, outcomes or consequences of a decision or plan.



Risk Management?
 A Method for Dealing with Project Risks
 Identification and Handling of Risks
 On-Going Activity



Risk?



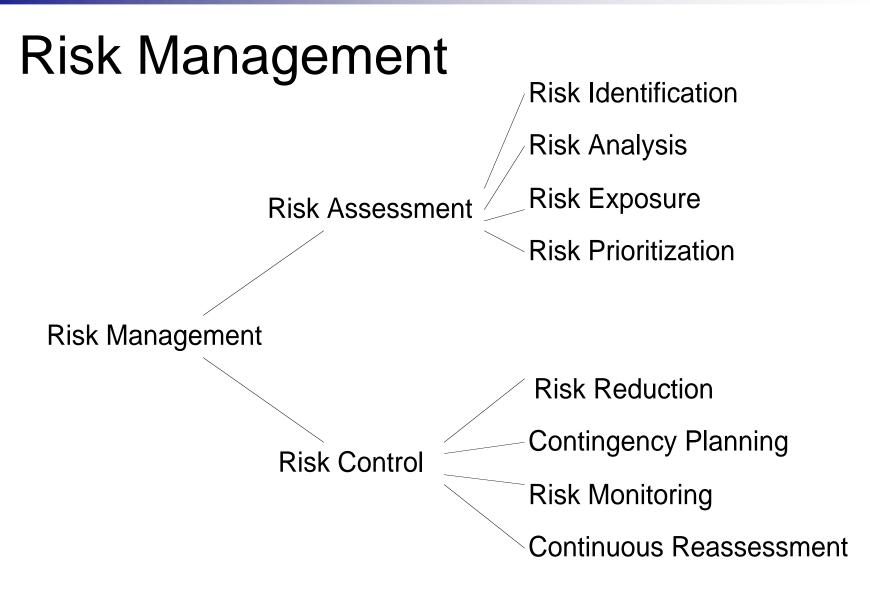


MRV Chaudron Sheet 25

Risk Management: Basic Approach

- Analysis of Project
 Identification of Risks
- For Each Risk:
 - Impact and Probability Analysis
 - What is the Nature of the Risk?
 - Avoidance/Mitigation Plans
 - How Can We Minimize the Risk?
 - Contingency Plans
 - What Do We Do if it Occurs?







Risk Management: How to Identify Risks

- Start with a typical list of software risks
- Review development plan
 - Critical Paths
 - Critical Staff Members
 - Critical Vendor Deliveries
 - Critical Milestones
 - □ Training Requirements
- Review Requirements
- Review Technical Design
- Review Past Projects



Risk Management: How to Identify Risks (Continued)

- Conduct Risk Brainstorming Sessions with Staff, Users, Vendors, Customers, and Management
 - Try to assess the direction of thinking by third parties as they may give an indication of future requirements, expectations, or vendor changes.
 - If you are dependent on vendors, try to understand their business situation.
- Get as much input as possible!



Common Risks in IT Development

#	Name of the risk item	Description	Stakeholder concerned ¹¹	Software risk component related to
1	Personnel shortfalls	Lack of qualified personnel and their change	Customer, users, subordinates, maintainers, bosses, project manager	Personnel management risks
2	Unrealistic schedules and budgets	Development time and budget estimated incorrectly (too low)	Customers, bosses, project manager	Scheduling and timing
3	Developing wrong software functions	Development of software functions that are not needed or are wrongly specified	User, project manager	System functionality
4	Developing wrong user interface	Inadequate or difficult user interface	User, project manager	
5	Gold plating	Adding unnecessary features ("whistles and bells") to software because of professional interest or pride or user's demands	Sub-ordinates, users, project manager	Requirements management



Common Risks in IT Development

				Requirements management
6	Continuing stream	Uncontrolled and	Sub-ordinates, user,	
	of requirement changes	unpredictable change of system functions and	project manager	
	enanges	features		
7	Shortfalls in	Poor quality of system	Customers, bosses,	
	externally	components that have been	project manager	
	furnished	delivered externally		C. L
-	components	B		Sub-contracting
8	Shortfalls in	Poor quality or unpredictable	Customers, bosses,	
	externally	accomplishment of tasks that	project manager	
	performed tasks	are performed outside the organization.		
- 9	Real-time	Poor performance of the	Users, customer,	
	performance	resulting system	maintainers, project	Resource usage
	shortfalls		manager	and performance
10	Straining computer	Inability to implement the	Sub-ordinates, users,	
	science capabilities	system because of lacking	customers, project	
		technical solutions and	manager	
		computing power.		



Software Risk Management Techniques

Risk items	Risk management techniques	
Personnel shortfalls	Staffing with top talent, job matching; team-building;	
Unrealistic schedules & budgets	Detailed multisource cost & schedule estimation; incremental development; software reuse	
Developing the wrong software	Organization analysis; mission analysis; user	
functions	surveys; prototyping; early users manuals	
Developing the wrong user	Prototyping; scenarios; task analysis;	
interface	user characterization	
Continuing stream of	Information hiding; incremental development	
requirements changes	(defer changes to later increments)	
Real-time performance	Simulation; benchmarking; modeling;	
shortfalls	prototyping	

Risk analysis

- estimating size of loss
 how long it takes to "fix" the risk
- estimating probability of loss
 - most experienced estimates risks
 - delphi method vs. group consensus
 - □ betting on topic
 - □ adjective calibration
- risk exposure
 - probability of unexpected loss multiplied by the size of loss



Analysis, Exposure, & Prioritization

For Each Risk:

- Determine Probability of Occurrence
 - What is the likelyhood of occurrence?
- Determine Impact
 - What is the impact if it occurres?
- Determine Exposure
 - What will we lose if the risk occurs?

For All Risks:

- Prioritize
 - Where should we put our limited resources?



Analysis, Exposure, Prioritization: How?

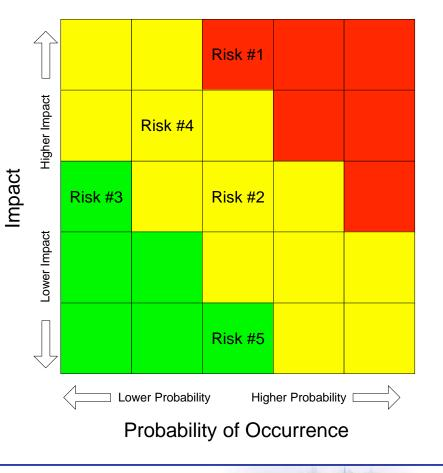
- Various Techniques Available But Key is Experience
 - Individual
 - Organizational

Don't Rely on Just Yourself - Get lots of Inputs



Risk Assessment: A Simple Classification & Tracking Method

- Probability of
 Occurrence vs Impact
 1 to 5 Scale
- Priorities
 - 🗆 Red High
 - □ Yellow Med
 - 🗆 Green Low
- Review/Present Chart Periodically






Risk Assessment: Probability Methods

- Can we quantitize the risk?
- For Each Risk:
 - □ For Each Possible Action:
 - Estimate Probability of an Given Outcome P(O)
 - Estimate \$ Loss of an Given Outcome L(O)
 - Multiply the P(O) by L(O) to give \$ exposure for the unwanted outcome
 - □ Sum all \$ exposures for each Possible Action
 - Compare the \$ exposures
 - □ Calculate Risk Leverage
 - (Risk Exposure Before Reduction Risk Exposure After Reduction) / (Cost of Risk Reduction)



Example Risk Assessment Using Probability Method



RISK LEVERAGE -> \$14.775M



Risk Reduction

- Avoiding Risk
 - □ Modifying project requirements
- Transferring the Risk
 - □ By allocation to other systems
 - Buying Insurance to cover financial loses
- Mitigating the Risk
 - □ Pre-Event Actions to:
 - Reduce Likelihood of Occurrence and/or
 - Minimize Impact, Fail-over, Repair, …
- Some risks cannot be reduced
 - Contingency Plan how will you deal with the risk

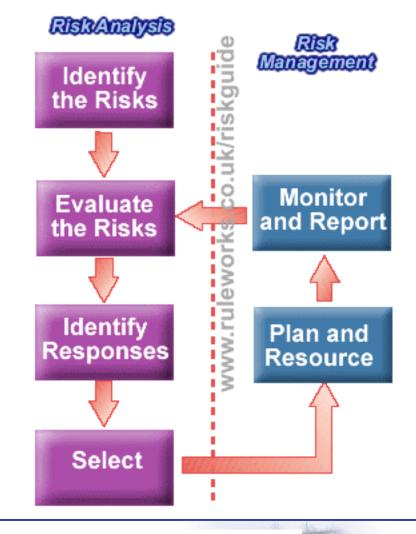


Monitoring Risk

- Periodic Review of Risk Status
 - □ Changes in Probabilities or Impacts
 - □ Changes in Avoidance/Mitigation/Contingency Plans
- Periodic Review of Project to Identify New Risks
- Implementation of Risk Avoidance or Mitigation Plans
- Keep Management and Customers Informed!!!
 - Frequent Risk Reviews



Risk Management Process





MRV Chaudron Sheet 41 From: <u>http://www.ruleworks.co.uk/riskguide/manage-risk-nl.htm</u> pute

puter Science

Empirical Research in Software Engineering



Empirical Research

Empirical research

is research that bases its findings on direct or indirect observation as its test of reality.



Astronomy



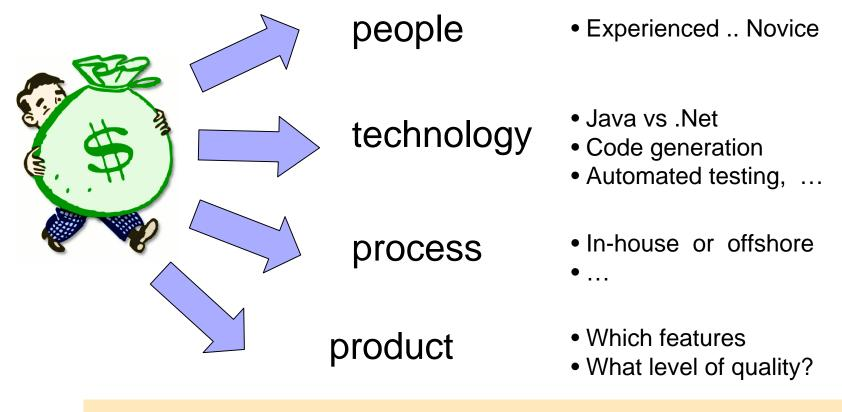
Chemistry



Physics Newton's apple



How to best allocate budget?



We must understand the effect of our choices on productivity, quality, ...



Examples

The use of Object Oriented modeling and programming improves quality and productivity

True ?
Not True?
Don't know



The Bottom Line	
"In God we trust, all others bring data." - W. Edwards Deming	
What is 'evidence'?	



MRV Chaudron Sheet 46

Use of RUP

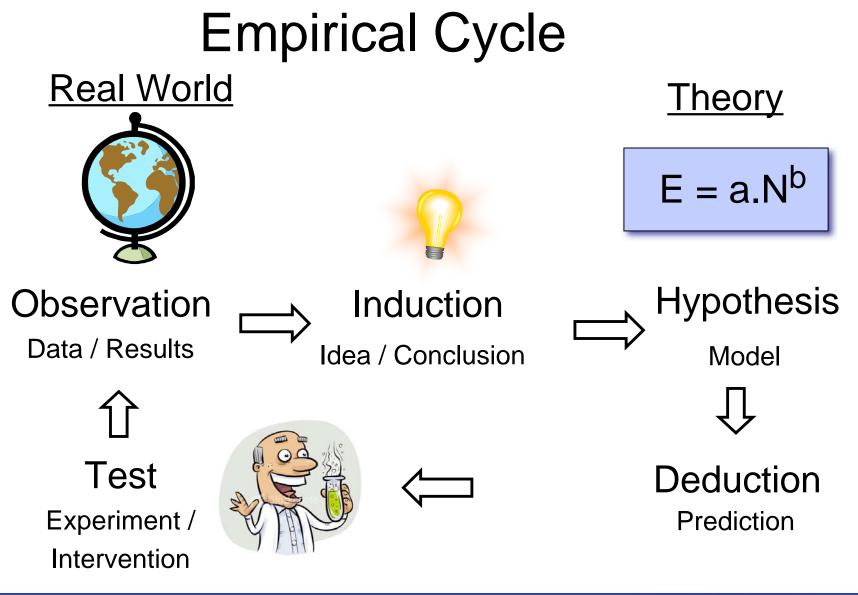
Use of RUP leads to improvement of productivity and quality

Approaches:

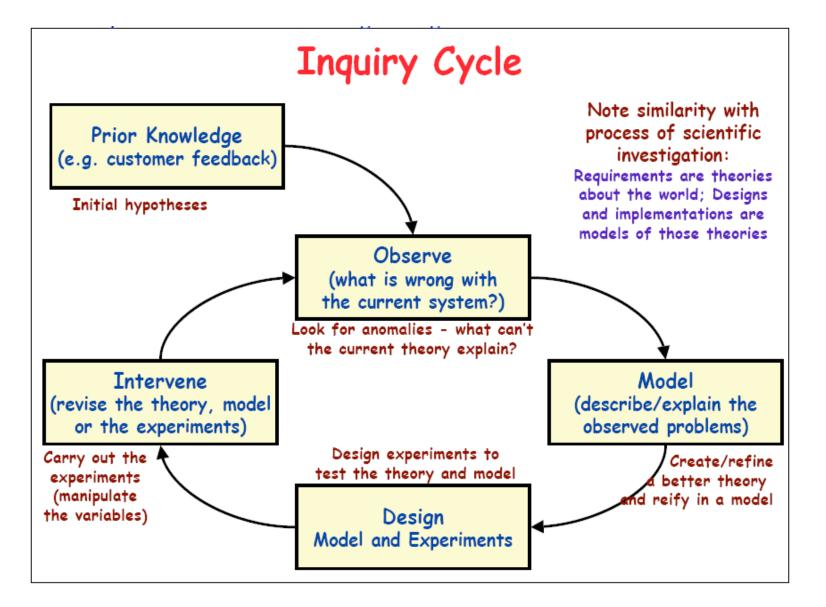
- Measure
- Expert opinions (interviews)
- Simulation

Combination of the above (triangulation)











MRV Chaudron Sheet 49

Important characteristics of scientific research:

- rigor
- testability / falsifiability
- reproducibility
- precision
- objectivity
- parsimony
- generalisability (if possible)



Many Methods Available:

- ⇒ Laboratory Experiments
- Field Studies
- Case Studies
- Pilot Studies
- Rational Reconstructions
- → Exemplars
- ➡ Surveys
- → Artifact/Archive Analysis ("mining"!)
- ➡ Ethnographies
- → Action Research
- Simulations
- Benchmarks



Study - Examples

- Survey
 - After a new development process has been introduced: developers answer a questionnaire about their confidence in the new process.
- Experiment
 - Source code inspections: one group of participants uses inspection technique A, the other group uses inspection technique B. Compare the number of detected defects.
- Case study
 - Run a pilot project using a new tool (e.g. UML case tool) and compare productivity to company baseline



Experiment

- When appropriate: control on who is using which technology, when, where and under which conditions. Investigation of selfstanding tasks where results can be obtained immediately
- Level of control: high
- Data collection: process and product measurement, questionnaires
- Data analysis: parametric and non-parametric statistics, compare central tendencies of treatments, groups
- Pro's: help establishing causal relationships, confirm theories
- Con's: representative? Challenging to plan in a real-world environment. Application in industrial context requires compromises



Case study

- When appropriate: change (new technology) is wide-ranging throughout the development process, want to assess a change in a typical situation
- Level of control: medium
- Data collection: product and process measurement, questionnaires, interviews
- Data analysis: compare case study results to a baseline (sister project, company baseline)
- Pro's: applicable to real world projects, help answering why and how questions, provide qualitative insight
- Con's: difficult to implement a case study design, confounding

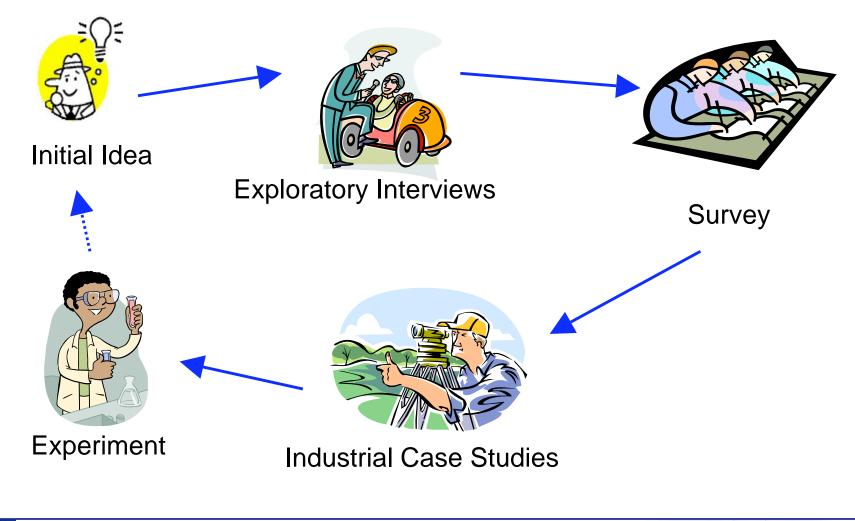
())fa

Survey

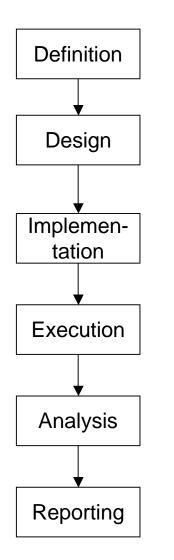
- When appropriate: for early exploratory analysis. Technology change implemented across a large number of projects, description of results, influence factors, differences and commonalities
- Level of control: low
- Data collection: questionnaires, interviews
- Data analysis: comparing different populations among respondents, association and trend analysis, consistency of scores
- Pro's: generalization of results is usually easier (than case study), applicable in practice
- Con's: little control of variables, questionnaire design is difficult (validity, reliability), execution is often time consuming (interviews)



Empirical Life-cycle Method Development







A process for conducting empirical studies

- Determine study goal and research hypothesis. Select type of empirical study to be employed.
- Operationalize study goal and hypothesis.
 Make study plan: what needs to be done by whom and when.
 - Prepare material required to conduct the study.
 - Run study according to plan and collect required data (data collection).
- Analyze collected data to answer operationalized study goal and hypotheses
- Report your study so that external parties are able to understand results and context of the study.

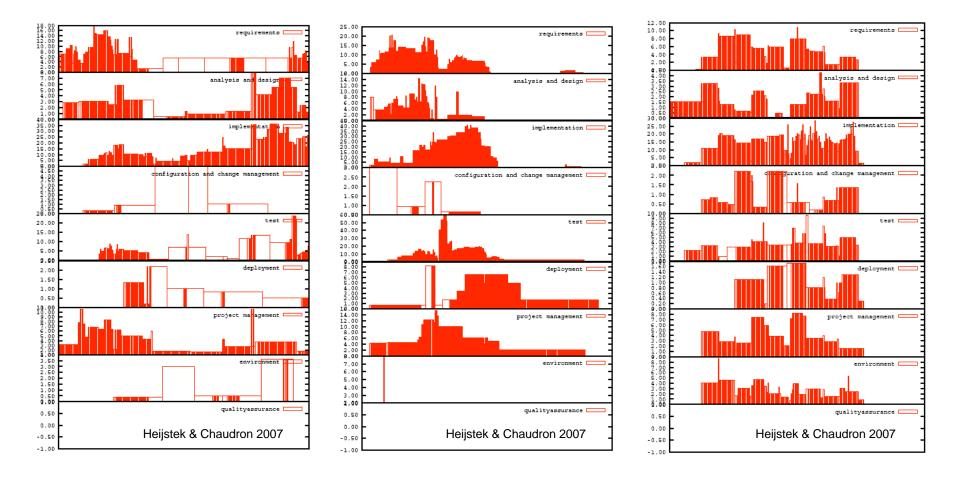


Validity

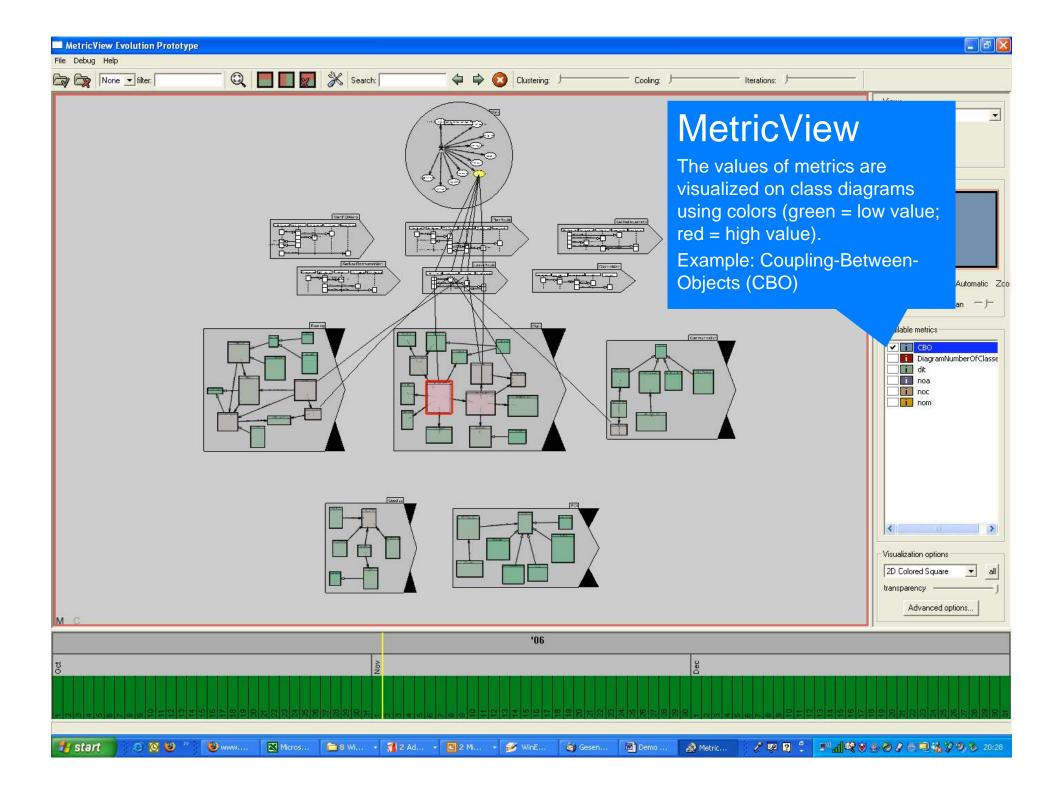
- Are the results valid for the sample population?
- Are the results valid for the population to which we would like to generalize?
- Threats to Validity
 - Conclusion validity
 - Relation between treatment and outcome
 - Internal validity
 - Treatment \rightarrow outcome = causal relationship?
 - Construct validity
 - Relation between theory and observation
 - External validity
 - Generalizability of the result



RUP Humps from 3 (largish) projects







Conclusions

- Empirical Research is essential for validation of methods/techniques/processes in practice;
 - Feedback for improvement
 - Collaboration between industry and academia is essential
- Different study-types ('strategies') are possible.
 Depending on the goal and context
 Good preparation is important
 Good literature is available



References

- A. Endres, D. Rombach, A Handbook of Software and Systems Engineering Empirical Observations, Laws and Theories, Pearson Addison Wesley, 2003.
- [2] C. Wohlin, P. Runeson, M. Höst, Magnus C. Ohlsson, Björn Regnell, and Anders Wesslen, Experimentation in Software Engineering - An Introduction. The Kluwer International Series in Software Engineering, Kluwer Academic Publishers, 2000.
- [3] R. van Solingen and E. Berghout, The Goal/Question/Metric Method. McGraw-Hill, 1999.
- [4] N. Fenton and Shari L. Pfleeger, Software Metrics: A Rigorous Practical Approach. London: International Thompson Computer Press, 1996.
- [5] B. Freimut, T. Punter, S. Biffl, M. Ciolkowski, State-of-the-art in Empirical studies, IESE-Report No. 017.02/E & ViSEK report No. 007/02, Kaiserslautern, Fraunhofer IESE, March 2002.
- [6] T. Punter, M. Ciolkowski, B. Freimut, I. John, Conducting on-line surveys in software engineering, ACM IEEE Int. Symposium on Empirical Software Engineering (ISESE'03), Los Alamitos, IEEE, pp. 80-88.
- [7] B. Kitchenham, Evaluating Software Engineering Methods and Tools Part 9: Quantitative Case Study Methodology,
 ACM SIGSOFT Software Engineering Notes, vol. 23, pp. 24-26, Jan. 1998.
- [8] M.V. Zelkowitz, D.R. Wallace, Experimental models for validating Technology, IEEE Computer, vol. 31 no. 5, pp. 23-31, May 1998.



M.Sc. Eindprojecten met ...



And many more (including companies/universities) abroad ...



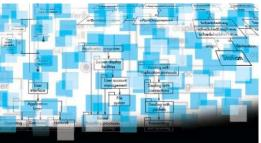
MRV Chaudron Sheet 63

Highlights SE



Book: Object-Oriented Software Engineering, Timothy C. Lethbridge, Robert Laganière (2nd Ed.)

- Ch 1: introduction to the subject
- Ch 2: OO-basics
- Ch 4: Requirements
- Ch 5 & Ch 8: Modeling using UML
- Ch 6: Design patterns
- Ch 9: Architecture & Designing
- Ch 10: Testing / Quality Assurance
- Ch 11: Management (Estimation, Risk)
- Websites: www.mhhe.com/lethbridge en www.llsoeng.com



Object-Oriented Software Engineering

Practical Software Development Using UML and Java Timothy C. Lethbridge Mc Graw Hill

Robert Laganière



Project Management

- People are key
 - Get good people, Make them happy, Set them loose
- Manage Risk Early and Frequently
- Anticipate changes



Requirements Engineering

Understand the domain

SMART

Manage Change



Software Architecture

- Principle decisions about design of a system
- Describe using multiple views
- Validate architecture review, measure, prototype



- Mathematics is not a careful march down a well-cleared highway, but a journey into a strange wilderness, where the explorers often get lost.
 - Rigour should be a signal to the historian that the maps have been made and the real explorers have gone elsewhere.

[Anglin, W.S.]

